

HX Series High Efficiency Compressed Air Filters



Why Filter Compressed Air?

Product rejects and increased maintenance expenses may result from poor air quality.

Submicronic contaminants in compressed air systems plug orifices of sensitive pneumatic instrumentation, wear out seals, erode system components, reduce the absorptive capacity of desiccant air/gas dehydrators, foul heat transfer surfaces, reduce air tool efficiency, and damage finished products. This could result in product rejects, lost production time and increased maintenance expense. For example, trace amounts of submicronic oil can cause serious fish eye blemishing in automotive finishing operations. Water left in air lines can freeze during exposure to cold temperatures. blocking flow or rupturing pipes. Compressor lubricant not captured in a coalescing filter will eventually collect in pneumatic components, causing premature component failure, requiring repair or replacement. Environmental concerns will be raised if oily, compressed air is continuously discharged into the atmosphere through a pneumatic muffler.

HX-Series by the numbers

- 18 filter housing sizes
- 90 filter element types and sizes
- 10 connection sizes
- 9 filtration media choices: From bulk water separators to 99.995% efficient coalescers
- 2 unique nanofiber coalescing media technologies available, our time-tested UNI-CAST formulation as well as a deep bed pleated nanofiber choice
- Millions of borosilicate glass nanofibers utilized in each coalescing element

Why Use Finite Filters?

Numerous Element Types

Our special UNI-CAST formed elements and our deep bed pleated elements provide lower pressure drop and less frequent changeouts, saving you time and money.

HX Meets Your Needs

The HX-Series offers 630 different filter/element variations to meet your application requirement

OEM Capabilities

When you need a special filter for a unique application, Finite filter experts are ready to work with you. We can tailor a configuration to meet your special need from the wide variety of filter media available. In addition, with LEAN manufacturing, we can produce specials in reasonable quantities, in a reasonable amount of time, at a reasonable price. Not only will this enhance the performance of your product, but it will benefit you with aftermarket sales of replacement elements.

Finite's HX-Series

- Coalescing, bulk liquid removal, particulate and adsorption filter elements
- Optional differential pressure gauge, an autodrain, or manual drain
- Temperature to 212°F
- Pressures to 290 PSIG
- Connection sizes from 1/4" to 3" NPT
- Flows from 15 to 1300 SCFM



Clean, Energy Efficient Compressed Air is the Goal

ISO 8573-1:2010 is now the industry standard for specifying compressed air cleanliness. In this standard, three very common contaminants are focused on, and the various classes describe how clean and dry the compressed air must be in order to achieve that classification. Solid particle content by size range, water content by pressure dewpoint, and oil (including oil vapor) content in mg/m³ is described for each of the classes from Class 0, 1, 2, 3, ..., 9, and X. Class 0 is described as being as specified by the equipment user and is more stringent than Class 1. Even Class 1, because of its -94 F (-70 C) pressure dewpoint, is rarely required in general industrial settings. Most critical compressed air applications will probably fall into Class 2 described in the table below. ISO 12500 establishes a uniform test procedure to be used by all filter companies in the compressed air industry. Using this test, air filters can be tested to equate their performance to ISO 8573-1:2010. This procedure specifies exactly how the filters should be tested at either of two inlet challenge levels: 10 mg/m³ or 40 mg/m³. Since high-efficiency filters are often plumbed in series or staged filtration, the prefilters or precoalescers are often rated at the 40 mg/m³ level, and final or polishing coalescing filters are most often rated at the 10 mg/m³ level, since they are typically the beneficiary of prefiltration.

The key is finding the optimum balance of compressed air quality required, and minimizing the cost and energy needed to achieve that quality.

Particulate contamination in a compressed air system can be drawn into the compressor through its intake, or be generated through the compression process or by other system components themselves. Water enters the system through the compressor's intake as humidity in the air. Once compressed the air is saturated meaning that depending on the environment of the system, the water is present either in liquid or vapor state. Oil and hydrocarbon vapors can be drawn into the compressor intake as well, but the largest contributor is carryover of compressor lubricant. See the chart below for typical carryover levels by compressor type.

Using a high performance filter to measure oil aerosol removal, these effects can be observed:

Customary remaining oil content of compressors

30 ppm	Piston and mobile screw compressors	
12 ppm	Stationary screw compressors	
<6	Rotary vane compressors	\otimes

Reference conditions 14.5 psi (a) (1 bar (a)), 68°F (20°C), 0 % relative humidity.

ISO Standardization

International Standard ISO8573-1 has become the industry standard method for specifying compressed air cleanliness.

$ \begin{array}{c ccccccccccccccccccccccccccccccccccc$	IS08573-1:2010 CLASS			Mass	Vapor	Liquid	Total Oil (aerosol liquid	
1	32, 133	0.1 - 0.5 micron	0.5 - 1 micron	1 - 5 micron	Concentration mg/m ³	Pressure Dewpoint	Liquid g/m ³	
2	0	As specified by	the equipment	user or supplie	er and more strir	ngent than Class	s 1	
3 -	1	≤ 20,000	≤ 400	≤ 10	-	< -94°F (-70°C)	-	0.01
-	2	< 400,000	≤ 6,000	≤ 100	-	< -40°F (-40°C)	-	0.1
-	3	-		≤ 1,000	-	< -4°F (-20°C)	-	1
6 <	4	-			-			5
7 5-10 - <0.5 - 8 0.5-5 -	5	-	-	≤ 100,000			-	-
<u> </u>	5	-	-	-	≤ 5	< 50°F (10°C)	-	_
	7	-	-	_	5 - 10	-	< 0.5	-
		-	-	-	-	_		- 0 0
	9	-	-	-	-	-	5 - 10	-
	3							

New Finite HX-Series Filtration Technology

The HX-Series product line possesses many important design and construction features that combine to provide leading compressed air filtration performance. Improved flow characteristics result in lower pressure differential, which is related to the ongoing operating cost of employing high-efficiency nanofiber coalescing filters. They can be used in applications ranging from general shop air to those more critical applications, such as instrument air, breathing air, food and beverage, or automotive assembly plant paint systems.

The materials used in each filter assembly were chosen not only for compatibility with compressed air system environments, but also to provide a robust and trouble-free system component that can be relied on without worry. Additionally, these filters offer the optional accessory of modular connectors up through the one-inch connection size, enhancing their appeal for OEM usage.

Inlet/Outlet Design

Each HX-Series assembly has an inlet and outlet design which provides a full-flow stream of air into and out of the housing. Connection sizes and flow rates correlate to capacities and connection sizes of various compressor types and sizes, reducing the need for bushings and adaptors.

Improved Flow Path

Patented aerospace inspired vanes in the neck of the replaceable filter element ensure unrestricted, turbulent-free laminar flow into the element's core with minimal pressure drop. This design provides no sharp edges or 90 degree elbow turns like traditional coalescing filters.

Flow Distribution

Flow through the core of the element is optimized by use of several features. A patented flow distributor, shown above left ensures that the flow entering the element's core is spread evenly about the inside of the element. At the element's base, a cone-shaped disperser prevents turbulence in the lower region (wet zone) of the element and redirects the air toward the filter media's surface.

Conical Air Disperser

Air flow dispersion at the base of the element helps eliminate turbulence. See photo at left.

Corrosion Protection

All HX-Series filter assemblies are constructed of cast aluminum. Each filter head and bowl is treated with an alocrome process that inhibits corrosion. They are also painted with an epoxy based powder paint which provides an extremely durable finish.



Inlet Port Indicators and Differential Sensing Port Plugs

Vertical hash marks are utilized on the top and bottom of the inlet connection port. This feature eliminates any confusion as to which port is the inlet. Although a differential pressure gauge is standard on all larger HX-Series housings, they are also available with threaded and plugged differential sensing ports which can be utilized to connect to remote or standardized monitoring equipment at your facility, or on your mobile device.



Patented Locating Tabs and External Flow Stabilizers

Each element possesses two locating tabs of differing size. This allows only one positive fit postion into the filter bowl during maintenance, ensuring proper installation and eliminating any chance of mistake. Two external flow stabilizers also located on the element's top end cap are featured to provide an even flow of compressed air exhausting from the element into the housing's exit port.



Surge Shield

A shield is designed into the element on the exterior surface of the element, directly below from the outlet port. This shield is a safety barrier that eliminates any possibility of carryover during system upsets, when slugs of water might otherwise challenge the draining capability of coarser grade filter elements, especially water separators.



Deep Bed Pleated Nanofiber Filter Media

Finite's premium performance 7CP and XF media choices provide excellent filtration efficiency with industry leading low pressure differentials. Lower pressure drop equates to significant energy savings over time and the pleated element's larger surface area (up to 4.5 times) increases element life, providing even greater savings. 7CP (99.5%) is an excellent precoalescer choice while XF provides 99.95% efficiency for final-stage coalescing applications.

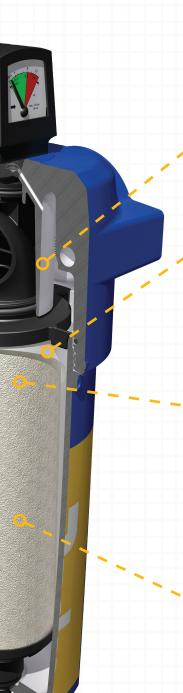


UNI-CAST Nanofiber Filter Media

Finite's unique UNI-CAST manufacturing process continues to provide time-tested and proven performance as only the industry's original cast media manufacturer can do. Seamless cast construction, with 95% void volumes and its graduated pore structure is available in four distinct grades with efficiencies ranging from 95% to 99.995% and micron ratings from 0.01 to 1.0 micron. This range enables them to be used in nearly any application as precoalescers, as well as final, or polishing coalescers.





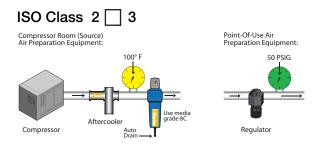


Applications

High efficiency compressed air filters like Finite's HX-Series give the user a large array of filtration possibilities so that the user can pick the most effective for their particular applications. The list of applications below is not intended as a comprehensive listing, but gives an overview of the many types of uses there are for the HX-Series product line.

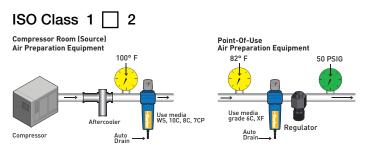
positioning / locating aeration cooling nitrogen separation dairy air odor removal air agitators pressure testing air bearings dental hand pieces oil vapor adsorption process air air dryer pre-filters dental suction packaging robotics air gauging desiccant dryer after-filter parts blow-offs sandblasting air hoists dry bulk solid conveying PET bottle blowing snowmaking dust collection plasma welding / cutting air motors soot blowing fermentation pneumatic automation air sparging spray painting atomizing air filling / capping beverages pneumatic conveying sprinkler system charging bag cleaning injection molding pneumatic instruments tablet coating bottle filling instrument air pneumatic tools tire filling breathing air liquid padding powder fluidizing vacuum cups / grasps

The five schematics shown below and on the following page show the major compressed air system components, where filters can be positioned, and the corresponding compressed air quality specifications.



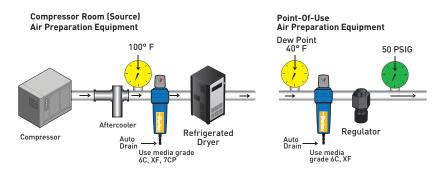
Any compressor with aftercooler. Air intended for use with lubricated air tools, air motors, cylinders, shot blasting, non-frictional valves.

OTHER SPECS MET: CGA - G7.1 (Grades A & Ba1)



Any compressor with aftercooler and 2-stage coalescing. Air intended for use with lubricated control valves, cylinders, parts blow-down, etc.

OTHER SPECS MET: Mil. Std. 282 H.E.P.A., U.S.P.H.S. 3A Accepted particles for milk

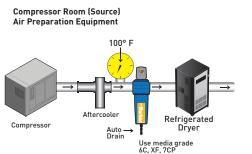


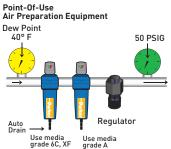
ISO Class 1 4 2

Any compressor with aftercooler, 2-stage coalescing and refrigerated dryer. Air intended for use with air-gauging, air conveyors, spray-painting, food processing, instrumentation, blow molding, cosmetics, film processing, bottling, pharmaceuticals, dairy, breweries, medical, robotics, and close tolerance valves.

SPECS MET: CGA - G7.1 (Grades D & E), ISAS7.3 Fed. Std. 209 (Class 100)





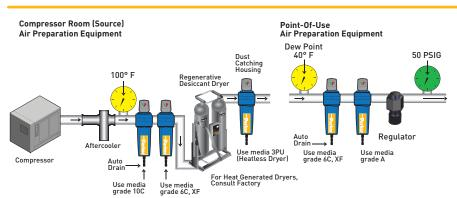


ISO Class 1 4 1

Any compressor with aftercooler, 2-stage coalescing, refrigerated dryer and carbon absorber. Air intended for use as industrial breathing air and decompression chambers.

CAUTION: Always use high temperature synthetic lubricants and monitor (alarm for carbon monoxide concentrations). This system will not eliminate toxic gases!

OTHER SPECS MET: O.S.H.A. 29CFR 1910.134



ISO Class 1 2 1


Any compressor with aftercooler, two-stage and double coalescing regenerative-type desiccant dryer and a carbon adsorber. Air intended for use in applications involving rapid expansion of compressed air, critical instrumentation, high purity gases, automotive paint systems, etc.

CAUTION: This air is too dry for respiratory use.

Determine your application, media grade, type, and end seals.

Find your (or similar) application from the descriptions below, from the basic application circuits on the previous page, or consult a Finite application engineer. Determine media grade, media type, and end seal required. If your application requires a coalescing element, use the information listed below. For other media types, please see the following page.

Coalescing Elements (removal of liquids and particulate)



Media type C - Choose your grade

Grade 4

Finite's media grade 4 is typically chosen when an extremely high coalescing efficiency is required. Its 99.995% rating is the best available and is ideal for use as a final filter in applications with elevated operating pressures (up to 500 PSIG), or when removing liquid contaminants from gases lighter than compressed air.

Grade 8

Grade 8 filters combine high efficiency (98.5%) with high flow rate and long element life. A separate prefilter is not required for "normal to light" particulate loading. A grade 8 element is often chosen as protection for refrigerated air dryers. This element allows the dryer to maintain efficiency by preventing the coating of copper coils with the build-up of oil or varnish.

Media type C

Available in grades 4, 6, 8, or 10

Air Flow: Inside to Outside

This coalescing element is made with our special UNI-CAST construction. Composed of an epoxy saturated, borosilicate glass micro/nano fiber media, this media is used in applications requiring the removal of liquid and particulate contamination. The outer synthetic fabric layer allows swift removal of coalesced liquids.

Grade 6 (Standard)

Grade 6 filters are used when "total removal of liquid aerosols and suspended fines" is required. Because of its overall performance characteristics, this grade is most often recommended in a variety of industrial applications. Grade 6 is an excellent choice as a prefilter for regenerative desiccant air dryers, as it prevents oil or varnish from coating the desiccant.

Grade 10

Grade 10 filters are used as prefilters for grades 6 or 8 to remove gross amounts of liquid aerosols or tenacious aerosols. Grade 10 is often referred to as a coarse coalescer, or precoalescer. A grade 10 in a media type D filter element is recommended as an afterfilter for heat regenerated desiccant type air dryers as its one micron rating is ideal for collecting air dryer desiccant fines before they pass downstream.



Media type 7CP or XF


Air Flow: Inside to Outside

Finite's 7CP media type consists of two filter layers between metal retainers. The outer layer removes aerosols while the inner layer traps solid particles, protecting and extending the life of the outer layer. 7CP elements are used in bulk liquid coalescing applications or when relatively high efficiency and low pressure drop are required.

Finite's XF media type are constructed similarly to the 7CP, but offer even higher filtration efficiency for more critical compressed air quality demands.



Water Separator Element (removal of bulk liquids)



Media type WS

Air Flow: Inside to Outside

This rolled stainless steel mesh element has ID and OD metal retainers with rolled stainless steel mesh in between. It is an extremely robust design. With a nominal rating of 100 micron, this media is used for the reduction and elimination of excess liquids in gas streams. It also would be a good choice as a prefilter for coalescing grades 6 and 10 when extreme volumes of liquid contaminants are present.

Interceptor Element (removal of solids)



Media type 3P

Air Flow: Inside to Outside

Finite's 3P pleated cellulose element removes solid contaminants, with a 3 micron absolute rating. Because this element is designed to flow from its inside to the outside, it has a strong outer retainer that gives this element added strength. 3P particulate "Interceptor" elements are used where very high dirt loading is expected but a relatively fine pore structure is required. It is also used as a prefilter to a coalescing filter in systems where a lot of solid contamination exists.

Adsorption Element (removal of odor)



Media type A

Air Flow: Inside to Outside

This hydrocarbon vapor removal element consists of an ultra-fine grained, highly concentrated, activated carbon sheet media. Because these elements are designed to flow from the inside to their outside, they have a strong outer retainer giving this element added strength. This media type is used to remove hydrocarbon vapor and is often used to remove the smell or taste of compressor lube oil from breathing air.

Finite Media Specifications

Grade Designation	Coalescing Efficiency 0.3 to 0.6 Micron Particles	Micron Rating	Aerosol Content per ISO 12500-1	Maximum Oil Carryover ¹ PPM w/w	ISO Class*	Operating ΔP	Recommended Prefilter
4C	99.995%	0.01	10	0.003	1,_,2	5.4 - 6.7	10C or 7CP
6C	6C 99.97% 0.01		10	0.008	1,_,2	3.0 - 4.0	10C or 7CP
XF	XF 99.95% 0.3		10	0.02	1,_,2	1.5 - 2.0	7CP
7CP	7CP 99.5% 0.5		40	0.09	2,_,3	0.7 - 1.2	WS or 3P
8C	98.5%	0.5	40	0.2	2,_,3	1.0 - 1.4	WS or 3P
10C	10C 95% 1.0		40	0.85	0.85 2,_,4		WS or 3P
WS	99+%3	100	NA	NA	NA	0.7 - 1.2	NA
3P	NA	3.0	NA	NA	3,_,_	0.7 - 1.2	NA
А	99+%4	3.0	NA	NA	2,_,3	3.0 - 4.0	6C or XF

- 1. Tested per ISO 12500-1 at specified inlet content.
- 2. "*" Indicates suitability in accordance with ISO 8573-1:2010
- Grades 4C, 6C and XF could be used to achieve Class 1,_,1 if followed by a Grade A oil vapor adsorber.
- 4. Bulk liquid removal efficiency is given for WS media.
- 5. Oil vapor removal efficiency is given for A media.

2

Determine your housing

Find your desired flow rate under the appropriate media grade column. For pressures other than 100 PSIG or temperatures other than 70°F, please see Alternate Housing Selection Chart, Step 2a, below.

Housing Selection Chart

Rated Flows: SCFM @ 100 PSIG; These flow rates can be exceeded by 10% and will still meet filtration efficiencies. For other pressures, please see Step 2a below.

				Rated F	lows (SCF	M) at 100	PSIG Ope	rating Pres	ssure, 70°	F Operating Te	mperature	
				Final Sta	age Coale	scers	Pre-Co	alescers		Water Sep.	Particulate	Vapors
Housing Assembly	Media Grade	Accessory (see step 3)	Conn (NPT)	4C	6C	XF	7CP	8C	10C	WS	3P	Α
HXN1A-			1/4"	15	15	20	20	15	15	15	15	15
HXN15B-			3/8"	35	35	40	40	35	35	35	35	35
HXN2B-			1/2"	35	35	40	40	35	35	35	35	35
HXN2BH-			1/2"	50	50	65	65	50	50	50	50	50
HXN3BH-			3/4"	50	50	65	65	50	50	50	50	50
HXN3C-			3/4"	100	100	125	125	100	100	100	100	100
HXN4C-			1"	100	100	125	125	100	100	100	100	100
HXN4Dz-			1"	180	180	230	230	180	180	180	180	180
HXN5D-			1-1/4"	180	180	230	230	180	180	180	180	180
HXN6D-			1-1/2"	180	180	230	230	180	180	180	180	180
HXN5E-			1-1/4"	320	320	340	340	320	320	320	320	320
HXN6E-			1-1/2"	320	320	340	340	320	320	320	320	320
HXN8E-			2"	320	320	340	340	320	320	320	320	320
HXN8F-			2"	430	430	465	465	430	430	430	430	430
HXN8G-			2"	540	540	700	700	540	540	540	540	540
HXN10H-			2-1/2"	650	650	900	900	650	650	650	650	650
HXN12H-			3"	650	650	900	900	650	650	650	650	650
HXN12J-			3"	900	900	1300	1300	900	900	900	900	900

Step 2a. Alternate Housing Selection Chart

Use this step for applications that do not have standard conditions (100 PSIG and 70°F).

Because the required size of a filter is affected not only by flow, but also by operating pressure and operating temperature, it is necessary to convert those actual conditions to standardized conditions (100 PSIG and 70°F). The calculated adjusted flow rate can then be used to choose the appropriate filter in the chart on the previous page. When using the chart, choose the closest flow rate from the appropriate media grade column.



NOTE: HX-Series is designed for use with compressed air and inert gases such as nitrogen. It cannot be used with flammable or poisonous gases.

١.							
	Flow Rate	Flow Rate Pressure			Temperature		Specific Gravity [See chart above] Adjusted Flow Rate
	Actual System X	(100 PSIG + 14.7 PSIG)		Χ	(System Temp. °F + 460°F)	Χ	=SCFM @ 100 PSIG, 70°F
4	Flow Nate (SCFM)		(System Pressure (PSIG) +14.7 PSIG)		70°F + 460°F		V X
	Information Given: Flow Rate = 136 SCFM Pressure = 150 PSIG Actual Temperature = 1		136 SCFM X (150		14.7 PSIG) X (100°F + 460°F) 70°F + 460°F)	< 1	1 = 100 SCFM



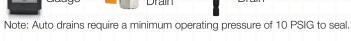
Consult Parker when choosing pre-installed accessories for gases other than air.

Pre-installed Accessories

Accessory Designator	Installed Accessory	Maximum Pressure	Maximum Temperature	Standard / Optional	
N	Manual Drain	290 psi g	212°F	Optional on all model sizes	
А	Auto Drain	250 psi g	175°F	Standard on all model sizes	
G	DP Gauge & Manual Drain	230 psi g	175°F	Optional on models HXN15B - HXN4C	
Υ	Auto Drain and DP Gauge	230 psi g	175°F	Standard on models HXN4D - HXN12J	

Replacement Accessories

P/N	Туре	Fits Filter Size:	Description
2205HX	Manual Drain	HXN1A - HXN12J	1/2" NPT
2206HX	Auto Drain	HXN1A - HXN12J	Includes 5/16" tube union
2198HX	DP Gauge	HXN15B - HXN12J	Mounts on ports on head; bilateral display



Other Comp	Other Compatible Drain Accessories									
TV-50 Timed Drain Valve	ZLD-013 Zero Loss Drain	VS-50 Visual Sump Drain (not shown: standard bowl guard)	MS-50 Metal Sump Drain (External)							
210° F (99° C)	140° F (60° C)	125° F (52° C)	175° F (79° C)							
300 PSIG (20 Bar)	232 PSIG (16 Bar)	150 PSIG (10 Bar)	250 PSIG (17 Bar)							
1/2" NPT	1/2" NPT	1/2" NPT	1/2" NPT							









The accessories above are compatible with this product line. Consult factory for other accessory options and availability.

How to OrderHX Series Filter Assemblies

Series	Thread	Conn.	Bowl Size
HX	N	3	C
		1 = 1/4"	А
		15 = 3/8"	В
		2 = 1/2"	B, BH
	N-NPT	3 = 3/4"	ВН, С
НХ		4 = 1"	C, D
IIX	IN-INF I	5 = 1-1/4"	D, E
		6 = 1-1/2"	D, E
		8 = 2"	E, F, G
		10 = 2-1/2"	Н
		12 = 3"	H, J

Element Type	Accessories
6C	Y
4C 6C	N = No Accessories, Manual Drain (optional on all model sizes)
8C	A = Auto Drain (standard on all model sizes)
10C	G = Diff. Pressure Gauge (gauge
7CP	not available on model HXN1A) and manual drain
XF	
3P	Y = Auto Drain and Diff. Pressure Gauge (standard on models HXN4D - HXN12J)
Α	OIT ITTOUELS TIANAD - MAINTZJ)

G Note: G and Y options not available on HXN1A versions

ailable on model HXN1A)
anual drain

to Drain and
ressure Gauge (standard
dels HXN4D - HXN12J)

Examples: HXN1A-6CN, HXN2BH-WSA, HXN12J-XFY, HXN8G-6CG



HX Series Replacement Elements

The kit includes the replacement element with o-rings, the head-to-bowl o-ring, and lube.

Element Type	Series	Bowl Size	Kit
6C	HX	C	K
4C	НХ	А	K = Kit
6C		В	
8C		ВН	
10C		С	
7CP		D	
XF		Е	
WS		F	
3P		G	
Α		Н	
		J	

Examples of How to Order

Example 1:

HXN1A-6CN

What am I ordering?

An HX-Series with a 1/4" NPT connection, A-size bowl, a standard grade 6 coalescing element with no accessories, manual drain only.

Example 3:

HXN12J-XFY

What am I ordering?

An HX-Series with a 3" NPT connection with a J-size bowl, an XF coalescing element with a Y accessory option which includes an auto drain and differential pressure gauge.

Example 2:

6CHXAK

What am I ordering?

An HX-Series replacement element kit, a grade 6 coalescing element, for an A-size bowl. This kit includes the replacement element with o-ring, head-to-bowl o-ring, and lube.

Example 4:

XFHXJK

What am I ordering?

An HX-Series replacement element kit, with an XF coalescing element for a J-size bowl. The kit includes the replacement element with o-rings, the head-to-bowl o-ring, and lube.

Replacement Element Part Numbers

Housing Assembly	Connection (NPT)	4C	6C	XF	7CP	8C	10C	WS	3P	Α
HXN1A-	1/4"	4CHXAK	6CHXAK	XFHXAK	7CPHXAK	8CHXAK	10CHXAK	WSHXAK	3PHXAK	AHXAK
HXN15B-	3/8"	4CHXBK	6CHXBK	XFHXBK	7CPHXBK	8CHXBK	10CHXBK	WSHXBK	ЗРНХВК	AHXBK
HXN2B-	1/2"	4CHADA	OUNDN	AFRADA	/CFHADN	OCHADA	IUCHADN	WOUYDN	SPHADA	ANADN
HXN2BH-	1/2"	4СНХВНК 6СН	Y C U V D U K	XFHXBHK	7СРНХВНК	8CHXBHK	10CHXBHK	WSHXBHK	3РНХВНK	AHXBHK
HXN3BH-	3/4"		OCHABIIK	AFTIABLIK	/CFTIABITK	OCHABIIK	TOCTIABLIK	WSHADIR	SFIIADIIK	ALIADLIK
HXN3C-	3/4"	4CHXCK	6CHXCK	XFHXCK	7CPHXCK	8CHXCK	10CHXCK	WSHXCK	ЗРНХСК	AHXCK
HXN4C-	1"	4011/01(0	OCTIACK	AFHAUN	7GFTIAGK	OCTIACK	TOCTIACIO	WSHACK	SFIIAGN	ALIXON
HXN4D-	1"					8CHXDK	10CHXDK	WSHXDK	3PHXDK 3PHXEK	
HXN5D-	1-1/4"	4CHXDK	6CHXDK	XFHXDK						AHXDK
HXN6D-	1-1/2"									
HXN5E-	1-1/4"									
HXN6E-	1-1/2"	4CHXEK	6CHXEK	XFHXEK						AHXEK
HXN8E-	2"									
HXN8F-	2"	4CHXFK	6CHXFK	XFHXFK	7CPHXFK	8CHXFK	10CHXFK	WSHXFK	3PHXFK	AHXFK
HXN8G-	2"	4CHXGK	6CHXGK	XFHXGK	7CPHXGK	8CHXGK	10CHXGK	WSHXGK	3PHXGK	AHXGK
HXN10H-	2-1/2"	4CHXHK	6CHXHK	XFHXHK	7СРНХНК	8CHXHK	10СНХНК	WSHXHK	ЗРНХНК	AHXHK
HXN12H-	3"	4011/11/11	OCHAHA	ALLIALIK	/OI TIATIN	OCHARK			25UYUV	
HXN12J-	3"	4CHXJK	6CHXJK	XFHXJK	7CPHXJK	8CHXJK	10CHXJK	WSHXJK	3PHXJK	AHXJK



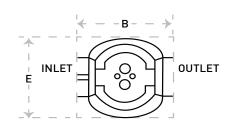
Drawings, Dimensions, and Specifications

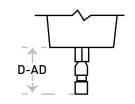
Weights and Dimensions

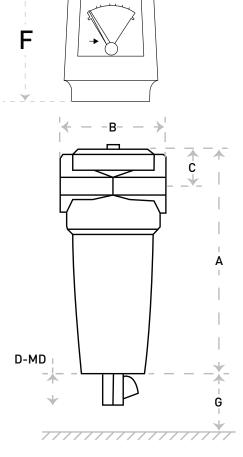
Model No.	Connection (NPT)	A (in.)	B (in.)	C (in.)	D-MD (in.)	D-AD (in.)	E (in.)	F (in.)	G (in.)	Sump (oz.)	Wt. (lbs.)
HXN1A-	1/4"	7.0	2.6	0.9	1.6	2.4	2.6	N/A	1.2	2.7	1.4
HXN15B-	3/8"	9.4	3.5	1.5	1.6	2.4	3.4	2.7	1.9	7.4	3.1
HXN2B-	1/2"	9.4	3.5	1.5	1.6	2.4	3.4	2.7	1.9	7.4	3.1
HXN2BH-	1/2"	9.4	3.5	1.5	1.6	2.4	3.4	2.7	1.9	4.4	3.1
HXN3BH-	3/4"	9.4	3.5	1.5	1.6	2.4	3.4	2.7	1.9	4.4	3.1
HXN3C-	3/4"	10.9	5.1	1.8	1.6	2.3	4.6	2.7	2.6	8.6	6.3
HXN4C-	1"	10.9	5.1	1.8	1.6	2.3	4.6	2.7	2.6	8.6	6.3
HXN4D-	1"	14.5	5.1	1.8	1.6	2.3	4.6	2.7	2.6	7.4	7.2
HXN5D-	1-1/4"	14.5	5.1	1.8	1.6	2.3	4.6	2.7	2.6	7.4	7.2
HXN6D-	1-1/2"	14.5	5.1	1.8	1.6	2.3	4.6	2.7	2.6	7.4	7.2
HXN5E-	1-1/4"	17.3	6.5	2.2	1.6	2.4	6.2	2.7	3.9	12.8	9.5
HXN6E-	1-1/2"	17.3	6.5	2.2	1.6	2.4	6.2	2.7	3.9	12.8	9.5
HXN8E-	2"	17.3	6.5	2.2	1.6	2.4	6.2	2.7	3.9	12.8	9.5
HXN8F-	2"	20.9	6.5	2.2	1.6	2.4	6.2	2.7	3.9	12.3	15.9
HXN8G-	2"	27.7	6.5	2.2	1.6	2.4	6.2	2.7	3.9	11.1	19.9
HXN10H-	2-1/2"	25.7	7.6	2.8	1.7	2.4	7.2	2.7	4.7	22.0	26.9
HXN12H-	3"	25.7	7.6	2.8	1.7	2.4	7.2	2.7	4.7	22.0	26.9
HXN12J-	3"	33.2	7.6	2.8	1.7	2.4	7.2	2.7	4.7	22.0	31.0

Specifications (Pressure/Temp vary by accessory. See Step 3.)

	' ' ' ' ' ' ' ' ' ' ' ' ' ' ' ' ' ' ' '		
Max. Pressure	230 psig - 290 psig		
Safety Factor	Burst to max. operating pressure 4:1		
Max. Temp	Temp 212°F		
Seals	Element: Nitrile		
Seats	Head to bowl: Nitrile		
Materials	Head: Aluminum		
Materiats	Bowl: Aluminum		
Coatings	Alocromed heads and bowls		
Coatings	Dry powder epoxy paint		







Additional Accessories Available



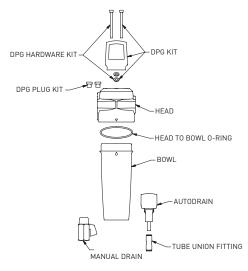


Aftermarket Accessories and Spare Parts

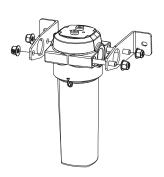
Modular Connectors and Mounting Bracket Kits

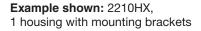
(includes mounting brackets, threaded rods, hex flange locknuts, and gaskets if necessary)

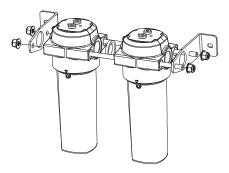
P/N	Filter Size	Includes
2207HX	HXN1A - 1 Housing	2 brackets, 2 threaded rods, 4 flanged lock nuts
2208HX	HXN1A - 2 Housings	2 brackets, 2 threaded rods, 4 flanged lock nuts, 1 gasket
2209HX	HXN1A - 3 Housings	2 brackets, 2 threaded rods, 4 flanged lock nuts, 2 gaskets
2210HX	HXN15B - HXN3BH - 1 Housing	2 brackets, 2 threaded rods, 4 flanged lock nuts
2211HX	HXN15B - HXN3BH - 2 Housings	2 brackets, 2 threaded rods, 4 flanged lock nuts, 1 gasket
2212HX	HXN15B - HXN3BH - 3 Housings	2 brackets, 2 threaded rods, 4 flanged lock nuts, 2 gaskets
2213HX	HXN3C -HXN6D - 1 Housing	2 brackets, 2 threaded rods, 4 flanged lock nuts
2214HX	HXN3C -HXN6D - 2 Housings	2 brackets, 2 threaded rods, 4 flanged lock nuts, 1 gasket
2215HX	HXN3C -HXN6D - 3 Housings	2 brackets, 2 threaded rods, 4 flanged lock nuts, 2 gaskets



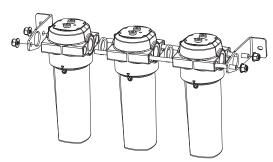
HX-SERIES EXPLODED HOUSING VIEW







Example shown: 2211HX, 2 housings with modular connector and mounting brackets



Example shown: 2212HX, 3 housings with modular connector and mounting brackets

Seal Kits

(includes o-ring and lube)

P/N	Includes
2200HX	Head-to-bowl o-ring kit for model HXN1A
2201HX	Head-to-bowl o-ring kit for models HXN15B - HXN3BH
2202HX	Head-to-bowl o-ring kit for models HXN3C - HXN6D
2203HX	Head-to-bowl o-ring kit for models HXN5E - HXN8G
2204HX	Head-to-bowl o-ring kit for models HXN10H - HXN12J

Other Spare Parts

P/N	Includes		
2199HX	DP Hardware Kit (includes 2 gaskets and 2 screws only)		
2220HX	DP Plug Kit (includes 2 DP plugs, 2 gaskets)		



Superior Design and Construction

Our UNI-CAST nanofiber filters, formed with a unique vacuum process, combine surface (edge) filtration with enhanced depth filtration. UNI-CAST pore construction traps larger poreclogging particles on the surface while allowing access to the element's internal fiber matrix for coalescing and submicronic particulate removal. The result is lower pressure drop and less frequent change-outs saving you time and money. Our deep bed pleated nanofiber filters offer even lower pressure drop performance coupled with excellent capture efficiencies.

Exceptional Lead Times

Our LEAN manufacturing capability assures that you will have the right filtration product at the right time. More than 75% of our standard items are made to order and ready for shipment within three days of order confirmation. This enables us to meet 98% of customers' request dates.

Outstanding Technical Assistance

We are committed to providing unmatched technical support to all our customers. Our degreed application engineers provide immediate response to technical questions and requests for specifications and quotes whenever possible. If they are busy serving other customers when you call, they make every effort to return your call within the hour.

Consistent Performance

Superior, consistent performance is as vital to your operation as it is to ours. Certified to ISO 9001:2008 and ISO 14001:2004 Environmental Management Standard, our quality management systems provide products that meet your filtration requirements and exceed your performance expectations. Combined with our superior filter design, Finite filters produce lower differential pressures and higher dirt-holding capacity. Offered in a variety of efficiencies, the media you select will fit your filtration needs.

More than 75% of our standard items are made to order and ready for shipment within three days of order confirmation.

Worldwide Filtration Manufacturing Locations

North America

Compressed Air Treatment

Industrial Gas Filtration and Generation Division

Lancaster, NY 716 686 6400 www.parker.com/igfg

Haverhill, MA 978 858 0505 www.parker.com/igfg

Engine Filtration

Racor

Modesto, CA 209 521 7860 www.parker.com/racor

Holly Springs, MS 662 252 2656 www.parker.com/racor

Hydraulic Filtration

Hydraulic & Fuel Filtration

Metamora, OH 419 644 4311 www.parker.com/hydraulicfilter

Laval, QC Canada 450 629 9594 www.parkerfarr.com

Velcon Colorado Springs, CO 719 531 5855 www.yelcon.com

Process Filtration

domnick hunter Process Filtration SciLog

Oxnard, CA 805 604 3400 www.parker.com/processfiltration

Water Purification

Village Marine, Sea Recovery, Horizon Reverse Osmosis

Carson, CA 310 637 3400 www.parker.com/watermakers

Europe

Compressed Air Treatment

domnick hunter Filtration & Separation

Gateshead, England +44 (0) 191 402 9000 www.parker.com/dhfns

Parker Gas Separations

Etten-Leur, Netherlands +31 76 508 5300 www.parker.com/dhfns

Hiross Zander

Essen, Germany +49 2054 9340 www.parker.com/hzfd

Padova, Italy +39 049 9712 111 www.parker.com/hzfd

Engine Filtration &Water Purification

Racor

Dewsbury, England +44 (0) 1924 487 000 www.parker.com/rfde

Racor Research & Development

Stuttgart, Germany +49 (0)711 7071 290-10

Hydraulic Filtration

Hydraulic Filter

Arnhem, Holland +31 26 3760376 www.parker.com/hfde

Urjala, Finland +358 20 753 2500

Condition Monitoring Parker Kittiwake

West Sussex, England +44 (0) 1903 731 470 www.kittiwake.com

Process Filtration

domnick hunter Process Filtration Parker Twin Filter BV

Birtley, England +44 (0) 191 410 5121 www.parker.com/processfiltration

Asia Pacific

Australia

Castle Hill, Australia +61 2 9634 7777 www.parker.com/australia

China

Shanghai, China +86 21 5031 2525 www.parker.com/china

India

Chennai, India +91 22 4391 0700 www.parker.com/india

Parker Fowler

Bangalore, India +91 80 2783 6794 www.johnfowlerindia.com

Japan

Tokyo, Japan +81 45 870 1522 www.parker.com/japan

Korea

Hwaseon-City +82 31 359 0852 www.parker.com/korea

Singapore

Jurong Town, Singapore +65 6887 6300 www.parker.com/singapore

Thailand

Bangkok, Thailand +66 2186 7000 www.parker.com/thailand

Latin America

Parker Comercio Ltda.

Filtration Division Sao Paulo, Brazil +55 12 4009 3500 www.parker.com/br

Pan American Division

Miami, FL 305 470 8800 www.parker.com/panam

Africa

Aeroport Kempton Park, South Africa +27 11 9610700 www.parker.com/africa

© 2018 Parker Hannifin Corporation. Product names are trademarks or registered trademarks of their respective companies

BRO_FNT_HX_062019 1300-800 USA









Parker Hannifin Corporation Industrial Gas Filtration and Generation Division 4087 Walden Avenue Lancaster, NY 14086 phone 800 343 4048 www.parker.com/igfg